

ITEM NO.BSQN1002

NOTE :

This brochure contains IMPORTANT safty info. Please read and keep for future reference.

MAINTAINANCE AND WARNING

1.Keep furniture away from heat sources.

2.Do not clean furniture with harsh cleaner or polishes.Do not use detergents,solvents,abrasives,spray packs or leather cleaner. Use non-color mild soa with warm water to clean spills(mix 1:10 soap to water).

3.Do not place furniture under direct sunlight, materal with possibly

fade over time.

4.Do not use on site dry cleaning machine.Children should not climb

or jump on the furniture.

5.Do not write on furniture that is not protected by a padded barrier.

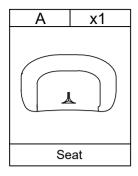
6.Not for commercial use, only for residential use.

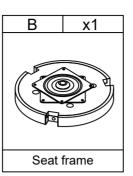


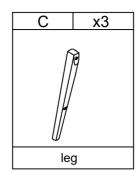


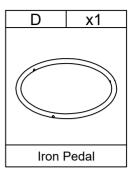
02/09

PARTS LIST







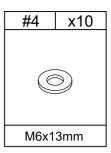


HARDWARE LIST

#1	x3
(¢)	
M6x40mm	


#0	
#2	x3
٩	
M6x35mm	

#3	x4
M6x25mm	



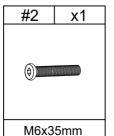
#5	x10
C	3
M6x10mm	

TOOL LIST



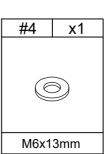
HARDWARE SPARE LIST

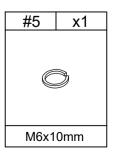
#1	x1
(¢))))))))))))))))))))))))))))))))))))	
M6x40mm	



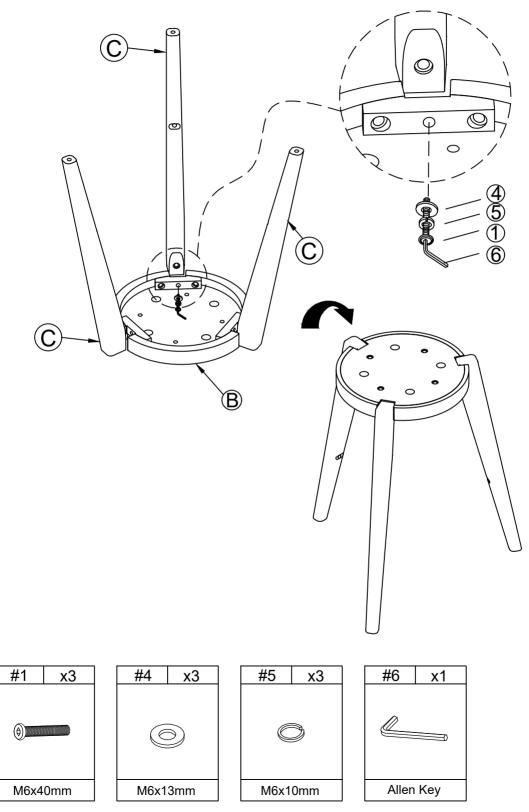
#3	x1
(6)	
M6x25mm	

....

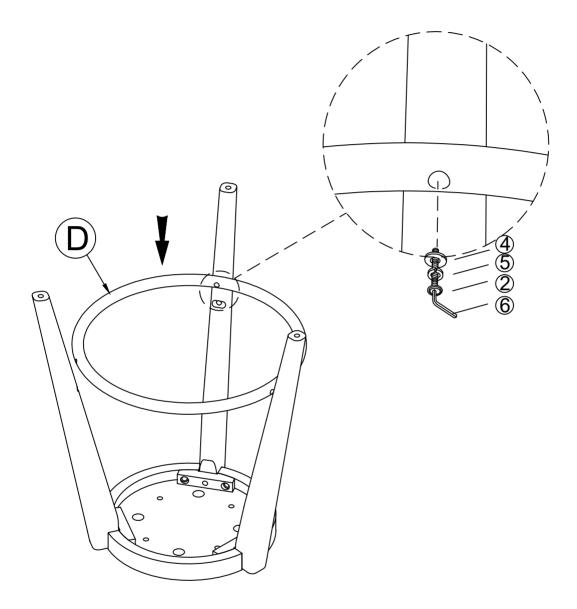




ASSEMBLY INSTRUCTIONS STEP-1



ASSEMBLY INSTRUCTIONS STEP-2



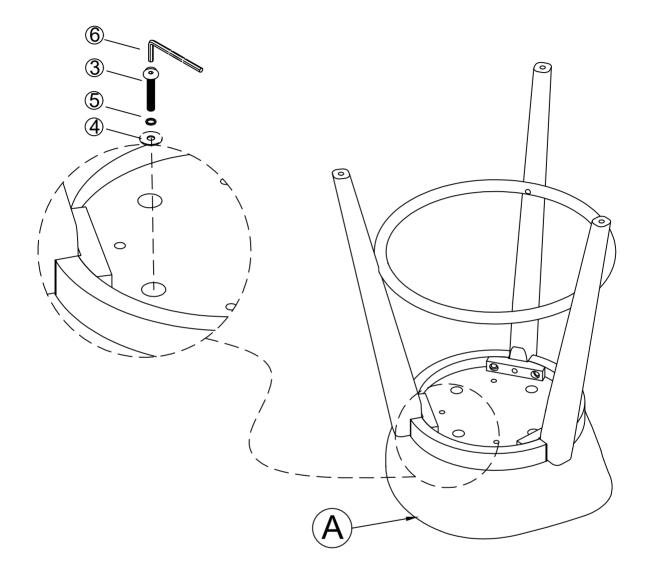
#2
x3
#4
x3
#5
x3
#6
x1

(i)
(i)
(i)
(i)
(i)
(i)
(i)
(i)

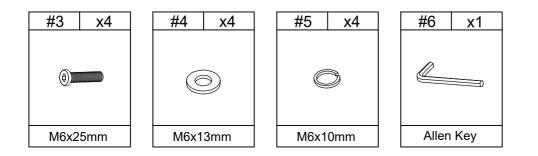
(i)
(i)
(i)
(i)
(i)
(i)
(i)
(i)
(i)

(i)
(i)
(i)
(i)
(i)
(i)
(i)
(i)
(i)
(i)
(i)
(i)
(i)
(i)
(i)
(i)
(i)
(i)
(i)
(i)
(i)
(i)
(i)
(i)
(i)

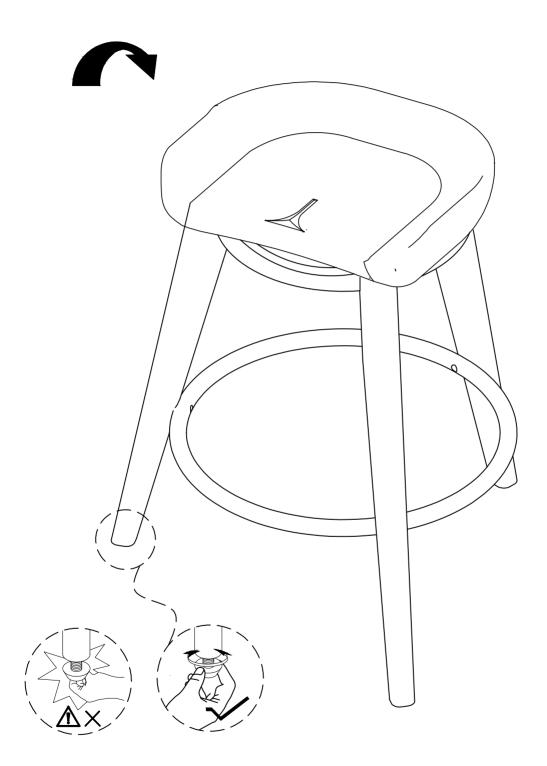
ASSEMBLY INSTRUCTIONS STEP-3



TIGHTEN BOLT COMPLETELY



ASSEMBLY INSTRUCTIONS



BE SURE TO CHECK ALL BOLTS ARE SECURELY TIGHTENED PRIOR USING THIS STOOL.

WARRANTY

- 1.We strive to offer high-quality products, and we also try our best to satisfy each and every customer that orders from us with product or service as needed.
- 2.We provide 30 days warranty starting from the time you receive the item.Each customer must provide a record of their order such as the order number,of item receipt for any items that are out of the warranty period you may also still receive.
- 3.Replacement parts by purchasing them with our company if they are available.

Are you having difficulty With assembly?Missing parts? Please send email with your order No to **customerservice@hulalahome.com** For return,please check the return policy with the retailer or market place you bought from.

> Appreciate your purchasing from us. Pop up your life by our furniture piece!