### HULALA H O M E



#### **ITEM NO.CHJK0742**

#### **NOTE:**

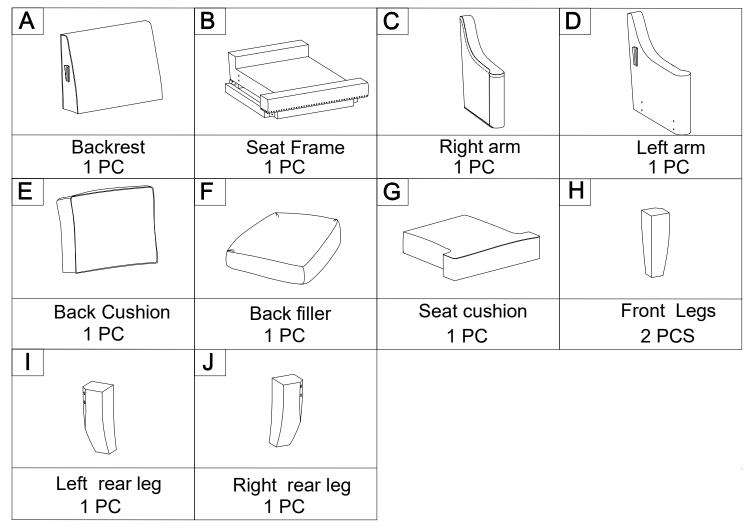
This brochure contains IMPORTANT safty info. Please read and keep for future reference.

### MAINTAINANCE AND WARNING

- Keep furniture away from heat sources.
- Do not clean furniture with harsh cleaner or polishes. Do not use detergents, Solvents, abrasives, spray packs or leather cleaner. Usenon-color mild soap with warm water to clean spills(Mix 1:10 soap to water)
- Do not place furniture under direct sunlight, material will possibly fade over time.
- Do not use on site dry Cleaning machine. Children should not climb or jump on the furniture.
- Do not write on furniture that is not protected by a padded barrier.
- Not for commercial use, only for residential use.



### HARDWARE LIST



Persons Required For Assembly:



#### LIST 1 Spring washer Allen Key **4**) **(5) 8**x **8**x **8**x **8**x **8**x M8\*60mm M6\*40mm M6\*1.2mm M8\*2mm **M8 Bolt** Flat washer **Bolt** Flat washer Spring washer **6** x1M6 Allen Key

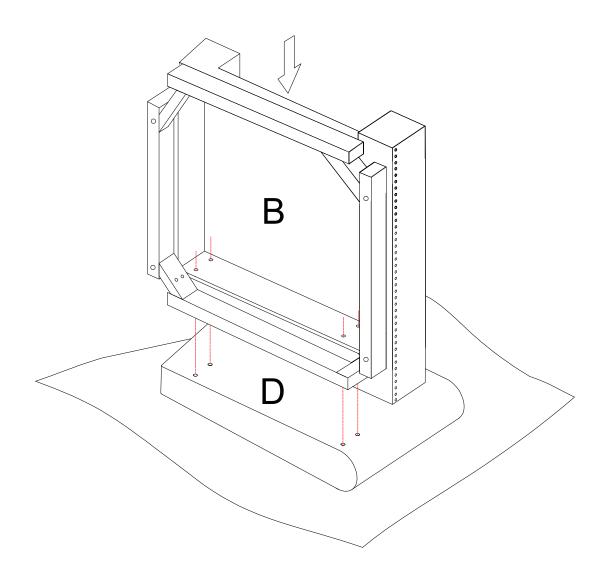
### **SPARE**

**PARTS** 

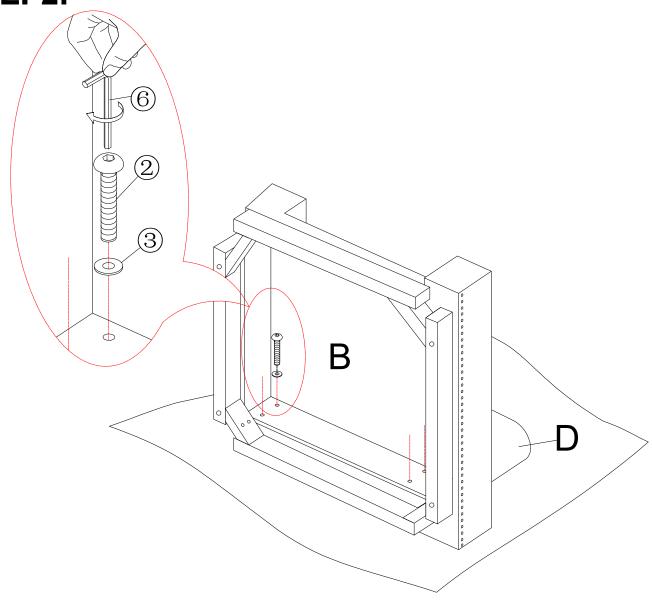
① x1	2 x1	3 x1	4 x1	5 x1
M8*60mm Bolt	M6*40mm Bolt	M6*1.2mm Flat washer	M8*2mm Flat washer	M8 Spring washer

Be sure to inspect all packing material carefully for small parts, that may have come loose inside the carton during shipment.

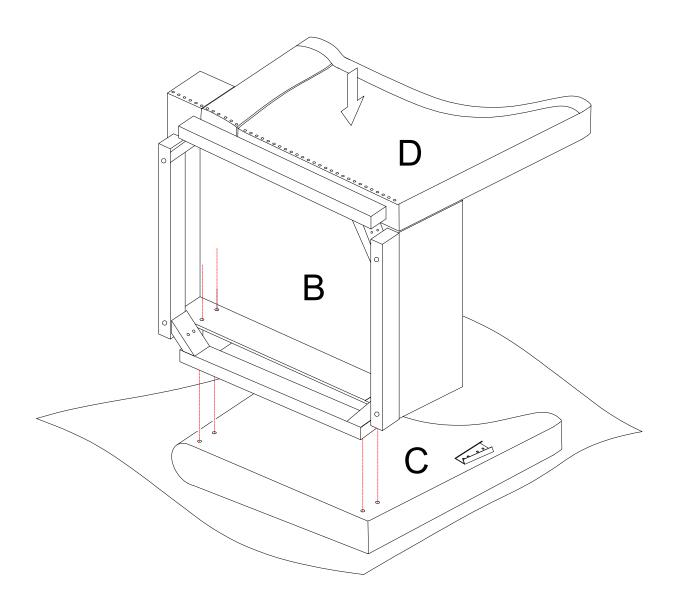
#### STEP1:



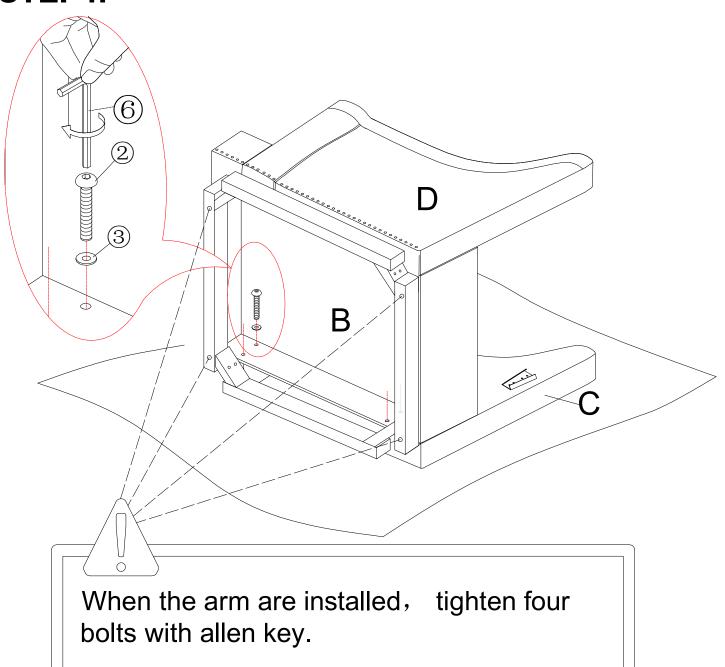
#### STEP2:

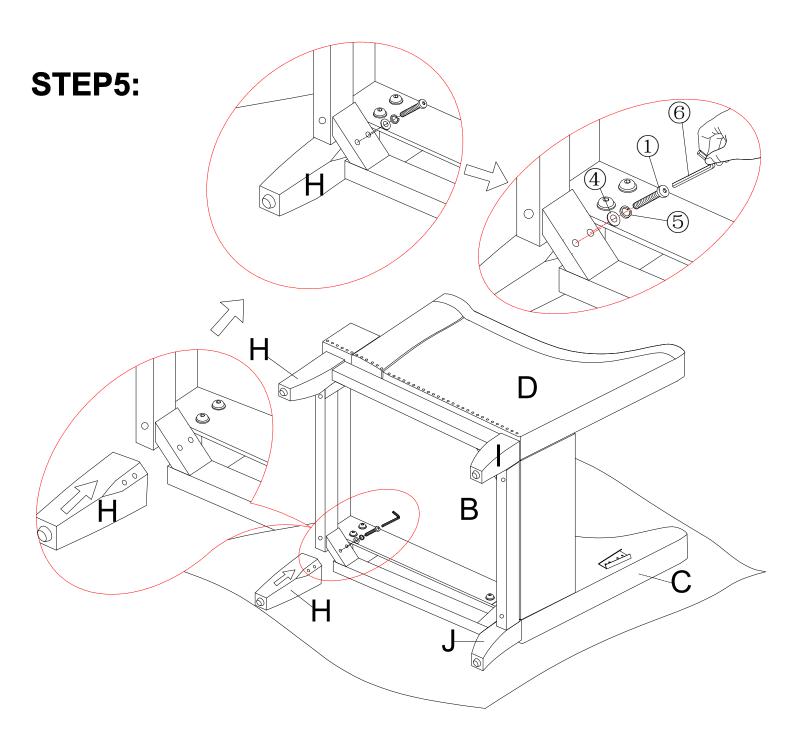


#### STEP3:



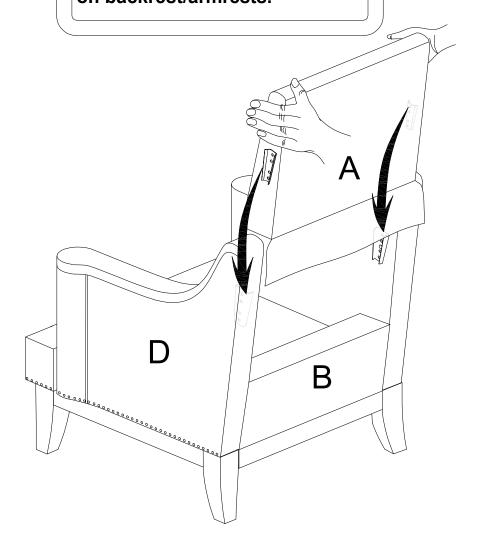
#### STEP4:



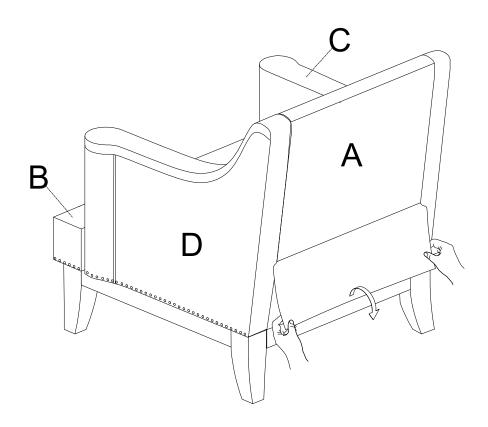


#### STEP6:

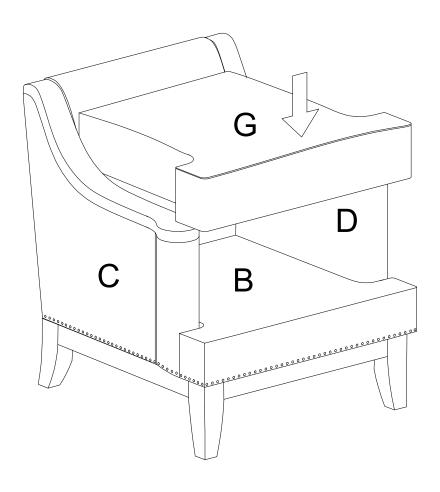
Be sure to have adult partner help to hold both armrests while aligning metal brackets on backrest/armrests.



#### STEP7:

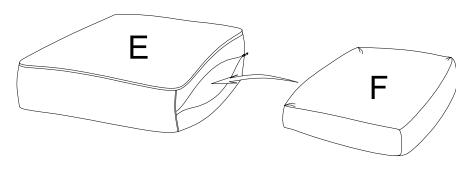


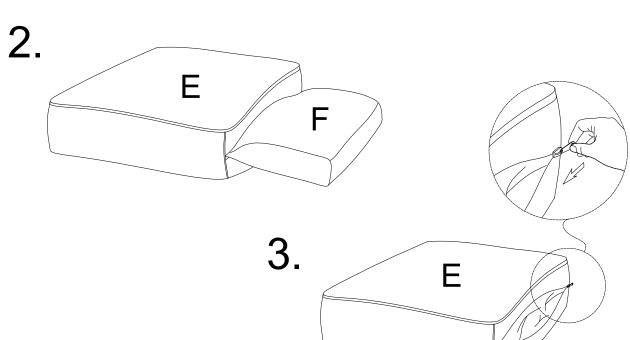
#### STEP8:



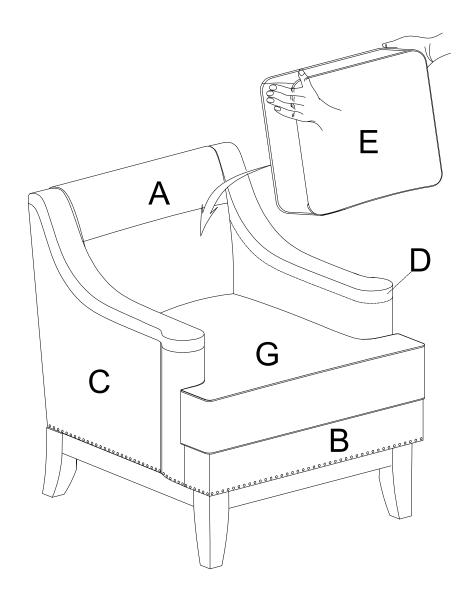
#### STEP9:

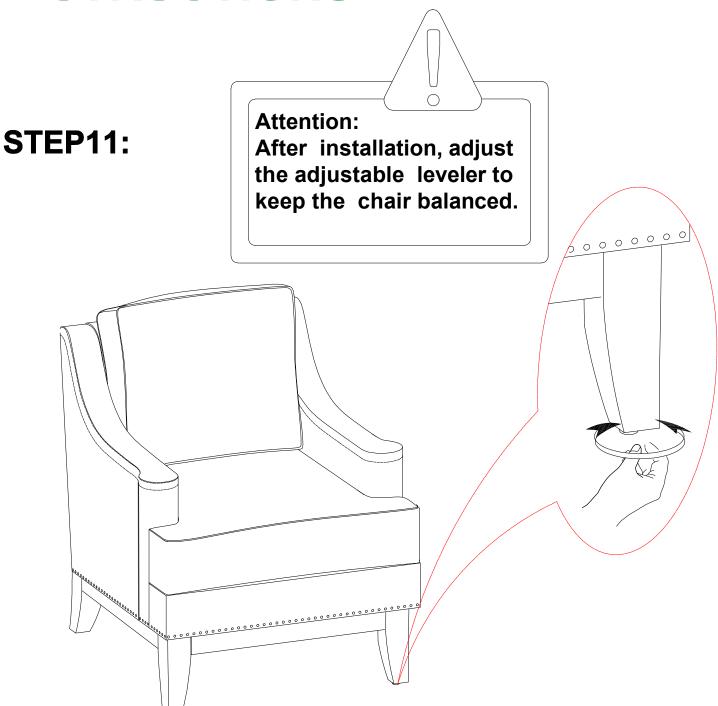
1





#### STEP10:





Assembly completed.

### WARRANTY

We strive to offer high-quality products, and we also try our best to satisfy each and every customer that orders from us with product or service as needed. We provide 30 days warranty starting from the time you receive the item. Each customer must provide a record of their order such as the order number, or item receipt for any items that are out of the warranty period you may also still receive replacement parts by purchasing them with our company if they are available.

Are you having difficulty with assembly? Missing parts?

Please send email with your order No to

customerservice@hulalahome.com

For return, please check the return policy with the retailer or market place you bought from.

Appreciate your purchasing from us. Pop up your life by our furniture piece!