

ITEM NO.CHYB0363

NOTE:

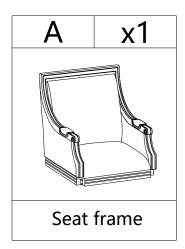
This brochure contains IMPORTANT safty info. Please read and keep for future reference.

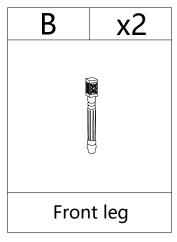
MAINTAINANCE AND WARNING

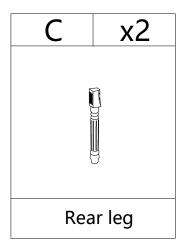
- 1. Keep furniture away from heat sources.
- 2.Do not clean furniture with harsh cleaner or polishes.Do not use detergents,solvents,abrasives,spray packs or leather cleaner. Use non-color mild soa with warm water to clean spills(Mix 1:10 soap to water).
- 3.Do not place furniture under direct sunlight, material will possibly fade over time.
- 4.Do not use on site dry cleaning machine. Children should not climb or jump on the furniture.
- 5.Do not write on furniture that is not protectedby a padded barrier.
- 6. Not for commercial use, only for residential use.



PARTS LIST

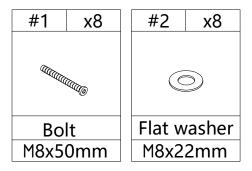




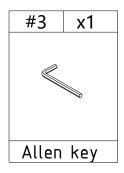




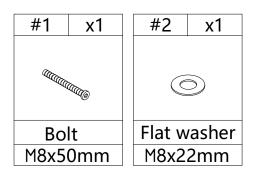
HARDWARE LIST



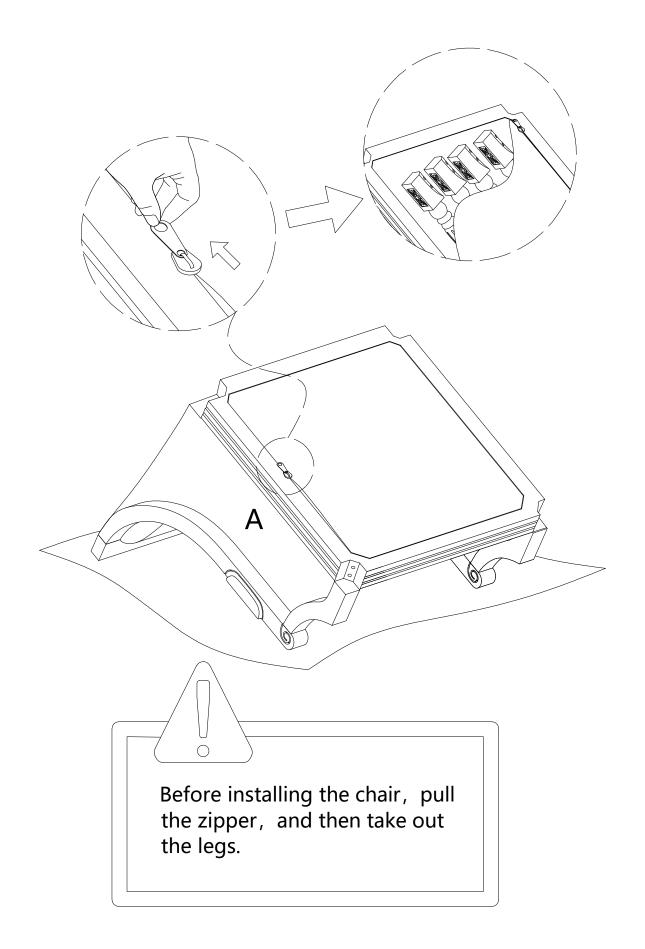
TOOL LIST



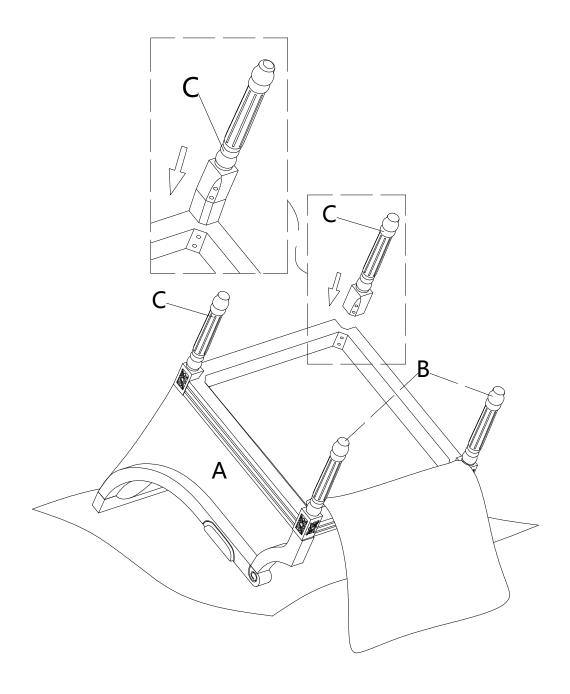
HARDWARE SPARE LIST



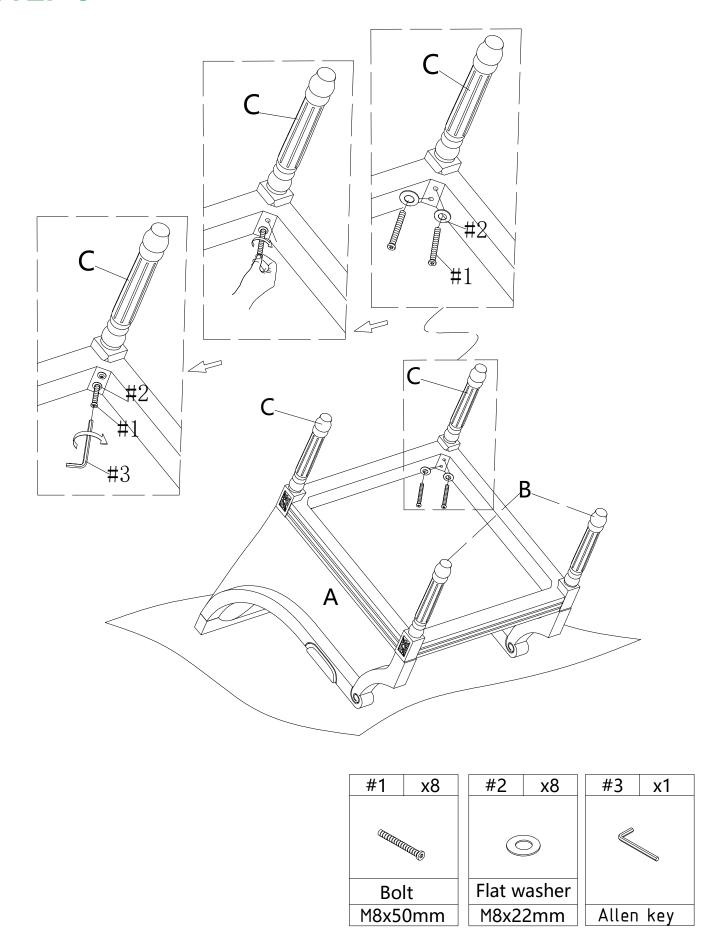
ASSEMBLY INSTRUCTIONS STEP-1



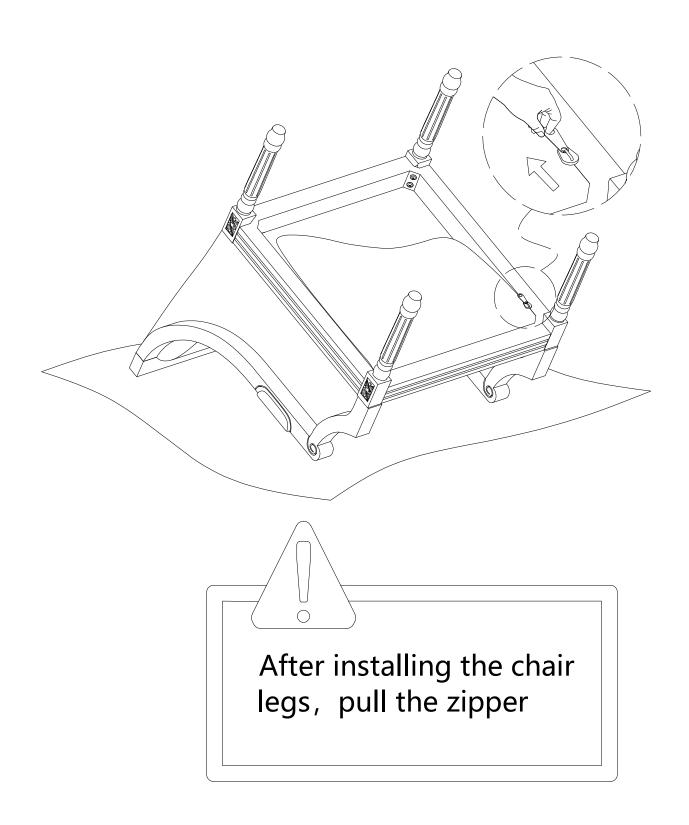
ASSEMBLY INSTRUCTIONS STEP-2



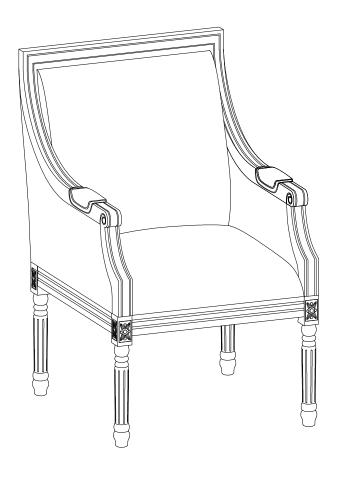
ASSEMBLY INSTRUCTIONSSTEP-3



ASSEMBLY INSTRUCTIONS STEP-4



ASSEMBLY INSTRUCTIONS



Assembly complete

WARRANTY

- 1.We strive to offer high-quality products, and we also try our best to satisfy each and every customer that orders from us with product or service as needed.
- 2.We provide 30 days warranty starting from the time you receive the item. Each customer must provide a record of their order such as the order number, or item receipt for any items that are out of the warranty period you may also still receive.
- 3. Replacement parts by purchasing them with our company if they are available.

Are you having difficulty With assembly? Missing parts? Please send email with your order No to

customerservice@hulalahome.com

For return, please check the return policy with the retailer or market place you bought from.

Appreciate your purchasing from us. Pop up your life by our furniture piece!